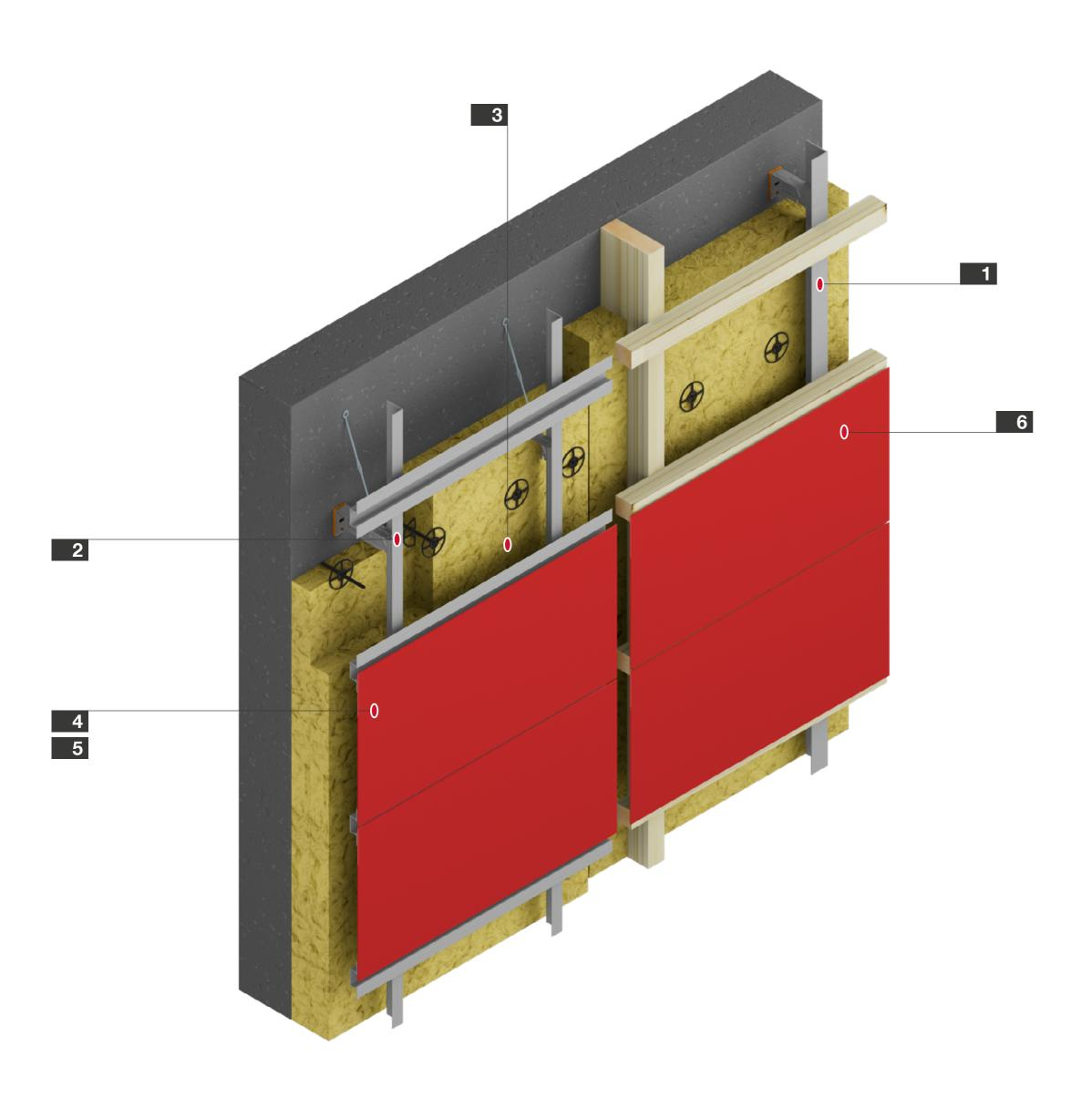
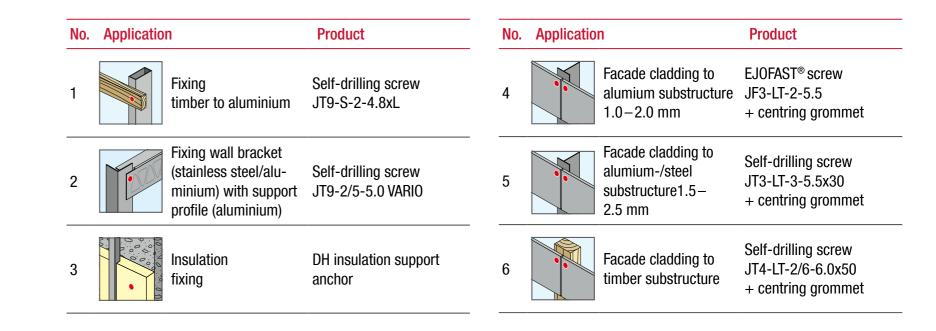

Rear-Ventilated Facades










Processing advice: Wobble-free fastening when using the LT/STS Tool

CROSSFIX® is a complete system

The individual components and the appropriate EJOT® accessories



1 Console

Stainless steel (A2/A4). Reach 40-400 mm in 20-mm-steps, larger reach possible. Stress plate and thermal stop captive pre-assembled



4 Powerkey

7 Anchoring

For ideal load transmission



2 Stress plate

For a higher load impact or load bearing capacity



5 Self-drilling screw VARIO

Sliding and fixed point screw including sliding washer with buffer zone for connecting consoles and



support profiles




Facade anchors, metal anchors or chemical anchors for fastening the consoles and support profiles in the load-bearing wall (depending on the structural require-





9 Support profiles Support profiles in different versions for cladding panels













3 Thermal stop

6 LT-System

port profiles

Screws and centring grommets for

8 Insulation support anchor

For fixing insulating material

fastening cladding panels to sup-

For even better U-values



EJOT SE & Co. KG · Market Unit Construction In der Stockwiese 35 · 57334 Bad Laasphe · Germany T +49 2752 908-0 · F +49 2752 908-731 · construction@ejot.com · www.ejot.com/construction